


## **Printable Spiral Notebook Covers**


## What you will need:


- Spiral notebook
- 8.5 x 11 inch sticker paper
- Scissors
- Ruler

## **Instructions:**


Measure the cover of the spiral notebook with a ruler. Print the cover onto sticker paper. If the measurements are less than 8 x 10.5 inches, trim away the extra sticker paper to fit the size of your notebook. Kids, please have a grown-up help you with the scissors. Peel the back of the sticker paper off and affix to the front of your notebook.
















Now In Theatres









Now In Theatres